# CMS-1500 Claim Forms Made Easy!

Complete Instructions
For the New Health
Insurance Claim Form

FREE



# National Uniform Claim Committee

## 1500 Health Insurance Claim Form Reference Instruction Manual for 08/05 Version

Disclaimer and Notices © 2005 American Medical Association

This document is published in cooperation with the National Uniform Claim Committee (NUCC) by the American Medical Association (AMA). Permission is granted to any individual to copy and distribute this material as long as the copyright statement is included, the contents are not changed, and the copies are not sold or licensed. Applicable FARS/DFARS restrictions apply.

The NUCC has developed this general instructions document for completing the 1500 Health Insurance Claim Form. This document is intended to be a guide for completing the 1500 Claim Form and not definitive instructions for this purpose. Any user of this document should refer to the most current federal, state, or other payer instructions for specific requirements applicable to using the 1500 Claim Form.

The NUCC Reference Instruction Manual must remain intact. Any payer-specific or other organization-specific instructions for completion of the 1500 Claim Form need to be maintained in a separate document.

The information provided here is for reference use only and does not constitute the rendering of legal, financial, or other professional advice or recommendations by the AMA or the NUCC. You should consult with an appropriate professional if you need legal or other advice. The listing of an organization or the provision of a link to a web site does not imply any endorsement by the AMA or the NUCC or by any of its members for the products, services, and/or Internet sites listed.

This document is provided "as is" without representation or warranty of any kind either express or implied. The AMA and the NUCC and its members shall not be responsible for any use or non use of this document.

Version 2.0 1/07

### 1500 CLAIM FORM INSTRUCTIONS: BACKGROUND INFORMATION

The 1500 Health Insurance Claim Form answers the needs of many health payers. It is the basic paper claim form prescribed by many health plans for claims submitted by physicians and suppliers, and in some cases, for ambulance services.

In the 1960s there were a number of different claim forms and coding systems required by third-party payers to communicate information regarding procedures and services to agencies concerned with insurance claims. However, there was no standardized form for physicians and other health care providers to report health care services. Therefore, the American Medical Association (AMA) embraced an assignment in the 1980s to work with the Centers for Medicare & Medicaid Services (CMS; formerly known as HCFA), and many other payer organizations through a group called the Uniform Claim Form Task Force to standardize and promote the use of a universal health claim form. As a result of this joint effort, the 1500 Claim Form is accepted nationwide by most insurance entities as the standard claim form/attending physician statement for submission of medical claims.

With the transition to an increase in electronic claims submission and the Health Insurance Portability and Accountability Act (HIPAA) regulations, the Uniform Claim Form Task Force was replaced by the National Uniform Claim Committee (NUCC) in the mid 1990s. The NUCC's goal was to develop the NUCC Data Set (NUCC-DS), a standardized data set for use in an electronic environment, but applicable to and consistent with evolving paper claim form standards. The NUCC continues to be responsible for the maintenance of the 1500 Claim Form. After considerable research to determine if the claim form needed updating in the late 1990s, the NUCC determined that the cost to implement any changes to the form at that time would exceed any projected gains.

Although many providers now submit electronic claims, many of their software/hardware systems depend on the existing 1500 Claim Form in its current image. Minor changes have been made to the form in order to accommodate the National Provider Identifier (NPI) as well as current identifiers for a transition period until the NPI is implemented.

The NUCC approved the initial 1500 Claim Form Instruction Manual in November, 2005 and subsequent updated versions. The instructions are not specific to any applicable public or private payer. The NUCC will continue to research the type of data that are typically reported in the "reserved for local use" fields as well as the required data elements in the other fields that may apply to public and private payers. Therefore, the instructions will continue to evolve. The ultimate goal of the NUCC is to develop standardized national instructions. The end result may require additional changes to the 1500 Claim Form in the future.

[1500]

### **HEALTH INSURANCE CLAIM FORM**

PICA  1. MEDICARE MEDICAID TRICARE CHAMPUS CHAMPUS	PVA GROUP FECA OTHER	1a. INSURED'S I.D. NUMBER	PICA (For Program in Item 1)
(Medicare #) (Medicaid #) (Sponsor's SSN) (Memb	er ID#) (SSN or ID) (SSN) (ID)		
2. PATIENT'S NAME (Last Name, First Name, Middle Initial)	3. PATIENT'S BIRTH DATE SEX	4. INSURED'S NAME (Last Name, Firs	st Name, Middle Initial)
5. PATIENT'S ADDRESS (No., Street)	6. PATIENT RELATIONSHIP TO INSURED	7. INSURED'S ADDRESS (No., Street	)
	Self Spouse Child Other		,
STA	<del>                                     </del>	CITY	STATE
	Single Married Other		
ZIP CODE TELEPHONE (Include Area Code)	Full-Time Part-Time	ZIP CODE TEL	EPHONE (Include Area Code)
( )	Employed Student Student Student		( )
OTHER INSURED'S NAME (Last Name, First Name, Middle Initial)	10. IS PATIENT'S CONDITION RELATED TO:	11. INSURED'S POLICY GROUP OR I	FECA NUMBER
. OTHER INSURED'S POLICY OR GROUP NUMBER	a. EMPLOYMENT? (Current or Previous)	a. INSURED'S DATE OF BIRTH	SEX
	YES NO	MM   DD   YY	M F
OOTHER INSURED'S DATE OF BIRTH SEX	b. AUTO ACCIDENT? PLACE (State)	b. EMPLOYER'S NAME OR SCHOOL	NAME
M F	YES NO NO		
EMPLOYER'S NAME OR SCHOOL NAME	c. OTHER ACCIDENT?	c. INSURANCE PLAN NAME OR PRO	GRAM NAME
. INSURANCE PLAN NAME OR PROGRAM NAME	10d. RESERVED FOR LOCAL USE	d. IS THERE ANOTHER HEALTH BEN	JEFIT PLAN?
			return to and complete item 9 a-d.
READ BACK OF FORM BEFORE COMPLET		13. INSURED'S OR AUTHORIZED PE	RSON'S SIGNATURE I authorize
<ol><li>PATIENT'S OR AUTHORIZED PERSON'S SIGNATURE I authorize to process this claim. I also request payment of government benefits eil below.</li></ol>		payment of medical benefits to the services described below.	undersigned physician or supplier for
SIGNED	DATE	SIGNED	
4. DATE OF CURRENT:    MM   DD   YY	15. IF PATIENT HAS HAD SAME OR SIMILAR ILLNESS. GIVE FIRST DATE MM   DD   YY	16. DATES PATIENT UNABLE TO WO	ORK IN CURRENT OCCUPATION MM DD YY
7. NAME OF REFERRING PROVIDER OR OTHER SOURCE	17a.	18. HOSPITALIZATION DATES RELATION D	TED TO CURRENT SERVICES
a prophyra for Look Hor	17b. NPI	FROM	то
9. RESERVED FOR LOCAL USE		20. OUTSIDE LAB?	\$ CHARGES 
:1. DIAGNOSIS OR NATURE OF ILLNESS OR INJURY (Relate Items 1	, 2, 3 or 4 to Item 24E by Line)	22. MEDICAID RESUBMISSION	
1	3	CODE ORIG	GINAL REF. NO.
···		23. PRIOR AUTHORIZATION NUMBE	R
2	4		
From To PLACE OF (E	CCEDURES, SERVICES, OR SUPPLIES E. DIAGNOSIS		1 10.
MM DD YY MM DD YY SERVICE EMG CPT/F	CPCS   MODIFIER POINTER	\$ CHARGES UNITS Plan	QUAL. PROVIDER ID. #
			   NPI
			NPI
			NPI
			NPI
25. FEDERAL TAX I.D. NUMBER SSN EIN 26. PATIENT	S ACCOUNT NO. 27. ACCEPT ASSIGNMENT?	28. TOTAL CHARGE 29. AMC	NPI 30. BALANCE DUE
S. LESEINE TAX I.S. NOMBER	27. ACCEPT ASSIGNMENT?  (For govt. claims, see back)  YES NO	\$   \$	\$ SO. BALANCE DOE
31. SIGNATURE OF PHYSICIAN OR SUPPLIER INCLUDING DEGREES OR CREDENTIALS (I certify that the statements on the reverse apply to this bill and are made a part thereof.)	FACILITY LOCATION INFORMATION	33. BILLING PROVIDER INFO & PH #	
-	IDI .		
SIGNED DATE a.	b.	a.   b.	

### **OVERALL INSTRUCTIONS**

Each Item Number includes the title, instructions, description, field specifications, and example. The examples provided in the instructions are demonstrating how to enter the data in the field. They are not providing instruction on how to bill for certain services.

### **Punctuation**

The use of punctuation is noted in the instructions section of each Item Number.

### **Printing Standards**

See Appendix A for the Printing Standards for the 1500 Claim Form (08-05).

### FIELD SPECIFIC INSTRUCTIONS

### **CARRIER BLOCK**

The carrier block is located in the upper right margin of the form. A bar code that existed on some forms in the upper left margin has been eliminated. In order to distinguish this version from previous versions, the 1500 symbol and the date approved by the NUCC has been added to the top margin.



**Instructions:** Enter in the white, open carrier area the name and address of the payer to whom this claim is being sent. Enter the name and address information in the following format:

1st Line – Name 2nd Line – First line of address 3rd Line – Second line of address 4th Line – City State (2 digits) and Zip Code

Line	Descriptor	Type	<b>Bytes</b>	Columns
4	Payer Name	A/N	41	38-78
5	Payer Address 1	A/N	41	38-78
6	Payer Address 2	A/N	41	38-78
7	Payer City State and Zip	A/N	41	38-78

(See page 57 for the grid version of the form that displays the rows and columns available at the top of the form.)

For an address with three lines, enter it in the following format:

1st Line – Name 2nd Line – Line of address 3rd Line – Leave blank 4th Line – City State (2 digits) and Zip Code

Line	Descriptor	Type	<b>Bytes</b>	Columns
4	Payer Name	A/N	41	38-78
5	Payer Address	A/N	41	38-78
6	Leave blank			
7	Payer City State and Zip	A/N	41	38-78

Do not use commas, periods, or other punctuation in the address (e.g., 123 N Main Street 101 instead of 123 N. Main Street, #101). When entering a 9 digit zip code, include the hyphen.

When printing page numbers on multiple page claims (general done by clearinghouses when converting the 837P 4010A1 to the 1500 Claim Form), print the page numbers in the Carrier Block on Line 8 beginning at column 32. Page numbers are to be printed as:

Page XX of YY

**Description:** The payer is the carrier, health plan, third-party administrator, or other payer who will handle the claim. This information directs the claim to the appropriate payer.

### **Example:**

Four line address:

ABC Insurance Company
Suite 600

HEALTH INSURANCE CLAIM FORM

APPROVED BY NATIONAL UNIFORM CLAIM COMMITTEE 08/05

Pica

Three line address:

ABC Insurance Company
567 Insurance Lane

HEALTH INSURANCE CLAIM FORM

APPROVED BY NATIONAL UNIFORM CLAIM COMMITTEE 08/05

Page 01 of 02

ABC Insurance Company
567 Insurance Lane

### ITEMS 1-13: PATIENT AND INSURED INFORMATION

### Item Number 1

1.	MEDICARE	MEDICAID	TRICARE CHAMPUS -	CHAMPVA	GROUP HEALTH PLAN	FECA BLK LUNG	OTHER
	(Medicare #)	(Medicaid #)	(Sponsor's SSN)	(Member ID#)	(SSN or ID)	(SSN)	(ID)

Title: Medicare, Medicaid, TRICARE CHAMPUS, CHAMPVA, Group Health Plan, FECA, Black Lung, Other

**Instructions:** Indicate the type of health insurance coverage applicable to this claim by placing an X in the appropriate box. Only one box can be marked.

**Description:** Medicare, Medicaid, TRICARE CHAMPUS, CHAMPVA, Group Health Plan, FECA, Black Lung, or Other means the insurance type to whom the claim is being submitted. Other indicates health insurance including HMOs, commercial insurance, automobile accident, liability, or workers' compensation. This information directs the claim to the correct program and may establish primary liability.

**Field Specifications:** This field allows for entry of 1 character in any box within the field.

### **Example:**

1.	MEDICARE	MEDICAID	TRICARE	CHAMPVA	GROUP	FECA BLK LUNG	OTHER
	(Medicare #)	(Medicaid #)	CHAMPUS (Sponsor's SSN)	(Member ID#)	HEALTH PLAN (SSN or ID)	BLK LUNG (SSN)	(ID)

### Item Number 1a

1a. INSURED'S I.D. NUMBER	(For Program in Item 1)

**Title:** Insured's ID Number

**Instructions:** Enter insured's ID number as shown on insured's ID card for the payer to whom the claim is being submitted.

**Description:** The insured's ID number is the identification number of the person who holds the policy. This information identifies the patient to the payer.

**Field Specification:** This field allows for entry of 29 characters.

1a. INSURED'S I.D. NUMBER	(For Program in Item 1)
X0123456789	

2. PATIENT'S NAME (Last Name, First Name, Middle Initial)

Title: Patient's Name

**Instructions:** Enter the patient's full last name, first name, and middle initial. If the patient uses a last name suffix (e.g., Jr, Sr) enter it after the last name, and before the first name. Titles (e.g., Sister, Capt, Dr) and professional suffixes (e.g., PhD, MD, Esq) should not be included with the name.

Use commas to separate the last name, first name, and middle initial. A hyphen can be used for hyphenated names. Do not use periods within the name.

**Description:** The patient's name is the name of the person who received the treatment or supplies.

**Field Specification:** This field allows for the entry of 28 characters.

### **Example:**

2. PATIENT'S NAME (Last Name, First Name, Middle Initial)

Doe Jr, John, J

### Item Number 3



Title: Patient's Birth Date, Sex

**Instructions:** Enter the patient's 8-digit birth date (MM | DD | CCYY). Enter an X in the correct box to indicate sex of the patient. Only one box can be marked. If gender is unknown, leave blank.

**Description:** The patient's birth date and sex (gender) is information that will identify the patient and it distinguishes persons with similar names.

**Field Specification:** This field allows for the entry of the following: 2 characters under MM, 2 characters under DD, 4 characters under YY, and 1 character in either box.



4. INSURED'S NAME (Last Name, First Name, Middle Initial)

Title: Insured's Name

**Instructions:** Enter the insured's full last name, first name, and middle initial. If the insured uses a last name suffix (e.g., Jr, Sr) enter it after the last name, and before the first name. Titles (e.g., Sister, Capt, Dr) and professional suffixes (e.g., PhD, MD, Esq) should not be included with the name.

Use commas to separate the last name, first name, and middle initial. A hyphen can be used for hyphenated names. Do not use periods within the name.

**Description:** The insured's name identifies the person who holds the policy, which would be the employee for employer-provided health insurance.

**Field Specification:** This field allows for the entry of 29 characters.

### **Example:**

4. INSURED'S NAME (Last Name, First Name, Middle Initial)

Doe, John, J

5. PATIENT'S ADDRESS (No., St	reet)	
CITY		STATE
ZIP CODE	TELEPHONE (Include Area Co	de)

**Title:** Patient's Address (multiple fields)

**Instructions:** Enter the patient's mailing address and telephone number. The first line is for the street address; the second line, the city and state; the third line, the zip code and phone number. Patient's Telephone does not exist in the electronic 837 Professional 4010A1.

Do not use commas, periods, or other punctuation in the address (e.g., 123 N Main Street 101 instead of 123 N. Main Street, #101). When entering a 9 digit zip code, include the hyphen. Do not use a hyphen or space as a separator within the telephone number.

**Description:** The patient's address refers to the patient's permanent residence. A temporary address or school address should not be used.

**Field Specification:** This field allows for the entry of the following: 28 characters for street address, 24 characters for city, 3 characters for state, 12 characters for zip code, 3 characters for area code, and 10 characters for phone number.

5. PATIENT'S ADDRESS (No., Street)			
123 Main Street			
CITY		STATE	
Anytown		IL	
ZIP CODE	TELEPHONE (Include Area Co	de)	
60610	(312) 5551212		

6. PATIENT RELATIONSHIP TO INSURED						
Self	Spouse		Child		Other	

Title: Patient Relationship to Insured

**Instructions:** Enter an X in the correct box to indicate the patient's relationship to insured when Item Number 4 is completed. Only one box can be marked.

**Description:** The patient relationship to insured refers to how the patient is related to the insured. Self would indicate that the insured is the patient. Spouse would indicate that the patient is the husband or wife or qualified partner as defined by the insured's plan. Child would indicate that the patient is the minor dependent as defined by the insured's plan. Other would indicate that the patient is other than the self, spouse, or child, which may include employee, ward, or dependent as defined by the insured's plan.

**Field Specification:** This field allows for entry of 1 character in any box within the field.

6. PATIENT RELATIONSHIP TO INSURED							
Self	Spouse		Child	Χ	Other		

7. INSURED'S ADDRESS (No., Street)				
CITY		STATE		
ZIP CODE	TELEPHONE (Include Area	Code)		

**Title:** Insured's Address (multiple fields)

**Instructions:** Enter the insured's address and telephone number. If Item Number 4 is completed then this field should be completed. The first line is for the street address; the second line, the city and state; the third line, the zip code and phone number. Patient's Telephone does not exist in the electronic 837 Professional 4010A1.

Do not use commas, periods, or other punctuation in the address (e.g., 123 N Main Street 101 instead of 123 N. Main Street, #101). When entering a 9 digit zip code, include the hyphen. Do not use a hyphen or space as a separator within the telephone number.

**Description:** The insured's address refers to the insured's permanent residence, which may be different from the patient's address in Item Number 5.

**Field Specification:** This field allows for the entry of the following: 29 characters for street address, 23 characters for city, 4 characters for state, 12 characters for zip code, 3 characters for area code, and 10 characters for phone number.

7. INSURED'S ADDRESS (No., Street)		
123 Main Street		
CITY		STATE
Anytown IL		IL
ZIP CODE	TELEPHONE (Include Area	Code)
60610	(312)55512	12

8. PATIENT STAT	rus	
Single	Married	Other
Employed	Full-Time Student	Part-Time Student

**Title:** Patient Status

**Instructions:** Patient Status does not exist in the electronic 837 Professional 4010A1. Enter an X in the box for the patient's marital status, and for the patient's employment or student status. Only one box on each line can be marked.

**Description:** The patient status indicates the patient's marital and employment status. Employed would indicate that the patient has a job. Full-time student would indicate that the patient is registered as a full-time student as defined by the post-secondary school or university. Part-time student would indicate that the patient is registered as a part-time student as defined by the post-secondary school or university. This information is important for determination of liability and coordination of benefits (COB).

**Field Specification:** This field allows for entry of 1 character in any box within the field.

8. PATIENT STATUS	
Single X Married Other	
Employed X Full-Time Part-Time Student	

9. OTHER INSURED'S NAME (Last Name, First Name, Middle Initial)

Title: Other Insured's Name

**Instructions:** If Item Number 11d is marked, complete fields 9 and 9a-d, otherwise leave blank. When additional group health coverage exists, enter other insured's full last name, first name, and middle initial of the enrollee in another health plan if it is different from that shown in Item Number 2. If the insured uses a last name suffix (e.g., Jr, Sr) enter it after the last name, and before the first name. Titles (e.g., Sister, Capt, Dr) and professional suffixes (e.g., PhD, MD, Esq) should not be included with the name.

Use commas to separate the last name, first name, and middle initial. A hyphen can be used for hyphenated names. Do not use periods within the name.

**Description:** The other insured's name indicates that there is a holder of another policy that may cover the patient.

**Field Specification:** This field allows for the entry of 28 characters.

### **Example:**

9. OTHER INSURED'S NAME (Last Name, First Name, Middle Initial)

Doe, Mary, A

### Item Number 9a

a. OTHER INSURED'S POLICY OR GROUP NUMBER

Title: Other Insured's Policy or Group Number

**Instructions:** Enter the policy or group number of the other insured.

Do not use a hyphen or space as a separator within the policy or group number.

**Description:** The other insured's policy or group number identifies the policy or group number for coverage of the insured as indicated in Item Number 9.

**Field Specification:** This field allows for the entry of 28 characters.

### **Example:**

a. OTHER INSURED'S POLICY OR GROUP NUMBER

X9876543210

### Item Number 9b

b. OTHER INSURED'S DATE OF BIRT	Н	SEX
WIW BB TT	М	F


Title: Other Insured's Date of Birth, Sex

**Instructions:** Enter the 8-digit date of birth (MM | DD | CCYY) of the other insured and an X to indicate the sex of the other insured. Only one box can be marked. If gender is unknown, leave blank.

**Description:** The other insured's date of birth and sex (gender) identifies the birth date and gender of the insured as indicated in Item Number 9.

**Field Specification:** This field allows for the entry of the following: 2 characters under MM, 2 characters under DD, 4 characters under YY, and 1 character in either box.

### **Example:**



### Item Number 9c



**Title:** Employer's Name or School Name

**Instructions:** Employer's Name and School Name do not exist in the electronic 837 Professional 4010A1. Enter the name of the other insured's employer or school.

**Description:** The employer's name or school name identifies the name of the employer or school attended by the other insured as indicated in Item Number 9.

**Field Specification:** This field allows for the entry of 28 characters.

c. EMPLOYER'S NAME OR SCHOOL NAME	
Community Hospital	
o crimianity i respitat	

### Item Number 9d

d. INSURANCE PLAN NAME OR PROGRAM NAME

Title: Insurance Plan Name or Program Name

**Instructions:** Enter the other insured's insurance plan or program name.

**Description:** The insurance plan name or program name identifies the name of the plan or program of the other insured as indicated in Item Number 9.

**Field Specification:** This field allows for the entry of 28 characters.

### **Example:**

d. INSURANCE PLAN NAME OR PROGRAM NAME

XYZ Insurance Company

### Item Numbers 10a-10c

10. IS PATIENT'S CONDI	TION RELATED TO:
a. EMPLOYMENT? (Curre	ent or Previous)
YES	NO
b. AUTO ACCIDENT?	PLACE (State)
YES	NO L
c. OTHER ACCIDENT?	
YES	NO

**Title:** Is Patient's Condition Related To:

**Instructions:** When appropriate, enter an X in the correct box to indicate whether one or more of the services described in Item Number 24 are for a condition or injury that occurred on the job or as a result of an automobile or other accident. Only one box on each line can be marked.

The state postal code must be shown if "YES" is marked in 10b for "Auto Accident." Any item marked "YES" indicates there may be other applicable insurance coverage that would be primary, such as automobile liability insurance. Primary insurance information must then be shown in Item Number 11.

**Description:** This information indicates whether the patient's illness or injury is related to employment, auto accident, or other accident. Employment (current or previous) would indicate that the condition is related to the patient's job or workplace. Auto accident would indicate that the condition is the result of an automobile accident. Other accident would indicate that the condition is the result of any other type of accident.

**Field Specification:** This field allows for the entry of the following: 1 character in either box per each line and 2 characters in the Place/State field

10. IS PATIENT'S CONDI	TION RELATED TO:
a. EMPLOYMENT? (Curre	ent or Previous)
YES	X NO
b. AUTO ACCIDENT?	PLACE (State)
YES	X NO
c. OTHER ACCIDENT?	
YES	X NO

### Item Number 10d

10d. RESERVED FOR LOCAL USE

**Title:** Reserved for Local Use

**Instructions:** Please refer to the most current instructions from the applicable public or private payer regarding the use of this field.

When required by payers to provide the sub-set of Condition Codes approved by the NUCC, enter the Condition Code in this field. The Condition Codes approved for use on the 1500 Claim Form are available at www.nucc.org under Code Sets.

**Field Specification:** This field allows for the entry of 19 characters.

**Example:** None

### Item Number 11

11. INSURED'S POLICY GROUP OR FECA NUMBER

**Title:** Insured's Policy, Group, or FECA Number

**Instructions:** Enter the insured's policy or group number as it appears on the insured's health care identification card. If Item Number 4 is completed, then this field should be completed.

Do not use a hyphen or space as a separator within the policy or group number.

**Description:** The insured's policy, group, or FECA number refers to the alphanumeric identifier for the health, auto, or other insurance plan coverage. For worker's compensation claims the worker's compensation carrier's alphanumeric identifier would be used. The FECA number is the 9-digit alphanumeric identifier assigned to a patient claiming work-related condition(s) under the Federal Employees Compensation Act 5 USC 8101.

**Field Specification:** This field allows for the entry of 29 characters.

### **Example:**

11. INSURED'S POLICY GROUP OR FECA NUMBER

A1234

### Item Number 11a

a. INSURED'S DATE OF BIRTH	S	EX
MM   DD   YY	мП	FП
l i i		· <u>L</u>

Title: Insured's Date of Birth, Sex

**Instructions:** Enter the 8-digit date of birth (MM | DD | CCYY) of the insured and an X to indicate the sex of the insured. Only one box can be marked. If gender is unknown, leave blank.

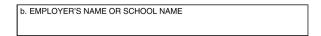
**Description:** The insured's date of birth and sex (gender) refers to the birth date and gender of the insured as indicated in Item Number 1a.

**Field Specification:** This field allows for the entry of the following: 2 characters under MM, 2 characters under DD, 4 characters under YY, and 1 character in either box.

### **Example:**



### Item Number 11b



**Title:** Insured's Employer's Name or School Name

**Instructions:** Employer's Name and School Name do not exist in the electronic 837 Professional 4010A1. Enter the name of the insured's employer or school.

**Description:** The insured's employer's name or school name refers to the name of the employer or school attended by the insured as indicated in Item Number 1a.

**Field Specification:** This field allows for the entry of 29 characters.

### **Example:**

b. EMPLOYER'S NAME OR SCHOOL NAME

Local Company

### Item Number 11c

c. INSURANCE PLAN NAME OR PROGRAM NAME	
o. Incommune of the contract o	

Title: Insurance Plan Name or Program Name

**Instructions:** Enter the insurance plan or program name of the insured. Some payers require an identification number of the primary insurer rather than the name in this field.

**Description:** The insurance plan name or program name refers to the name of the plan or program of the insured as indicated in Item Number 1a.

**Field Specification:** This field allows for the entry of 29 characters.

### Example:

c. INSURANCE PLAN NAME OR PROGRAM NAME

ABC Insurance Company

### Item Number 11d

d. IS THERE AND	OTHER HEA	LTH BENEFIT PLAN?
YES	NO	If yes, return to and complete item 9 a-d.

**Title:** Is there another Health Benefit Plan?

**Instructions:** When appropriate, enter an X in the correct box. If marked "YES", complete 9 and 9a–d. Only one box can be marked.

**Description:** "Is there another health benefit plan" indicates that the patient has insurance coverage other than the plan indicated in Item Number 1.

**Field Specification:** This field allows for the entry of 1 character in either box.

d. IS THERE AND	OTHER HEA	LTH BENEFIT PLAN?
XYES	NO	If yes, return to and complete item 9 a-d.

### 

Title: Patient's or Authorized Person's Signature

**Instructions:** Enter "Signature on File," "SOF," or legal signature. When legal signature, enter date signed in 6 digit format (MMDDYY) or 8-digit format (MMDDCCYY). If there is no signature on file, leave blank or enter "No Signature on File."

**Description:** The patient's or authorized person's signature indicates there is an authorization on file for the release of any medical or other information necessary to process and/or adjudicate the claim.

**Field Specification:** Use the space available to enter signature/information and date.

### **Example:**

# READ BACK OF FORM BEFORE COMPLETING & SIGNING THIS FORM. 12. PATIENT'S OR AUTHORIZED PERSON'S SIGNATURE I authorize the release of any medical or other information necessary to process this claim. I also request payment of government benefits either to myself or to the party who accepts assignment below. SIGNED SOF DATE

### Item Number 13

INSURED'S OR AUTHORIZED PERSON'S SIGNATURE I authorize payment of medical benefits to the undersigned physician or supplier for services described below.

SIGNED

**Title:** Insured's or Authorized Person's Signature

**Instructions:** Enter "Signature on File," "SOF," or legal signature. If there is no signature on file, leave blank or enter "No Signature on File."

**Description:** The insured's or authorized person's signature indicates that there is a signature on file authorizing payment of medical benefits.

**Field Specification:** Use the space available to enter signature/information.

payment of r	OR AUTHORIZED PERSON'S SIGNATURE I authorize nedical benefits to the undersigned physician or supplier for cribed below.
SIGNED	SOF

### ITEMS 14-33: PHYSICIAN OR SUPPLIER INFORMATION

### Item Number 14



Title: Date of Current Illness, Injury, Pregnancy

**Instructions:** Enter the 6-digit (MM | DD | YY) or 8-digit (MM | DD | CCYY) date of the first date of the present illness, injury, or pregnancy. For pregnancy, use the date of the last menstrual period (LMP) as the first date.


**Description:** The date of current illness, injury, pregnancy refers to the first date of onset of illness, the actual date of injury, or the LMP for pregnancy.

**Field Specification:** This field allows for the entry of the following: 2 characters under MM, 2 characters under DD, and 4 characters under YY.

### **Example:**



### Item Number 15



Title: If Patient Has Had Same or Similar Illness

**Instructions:** Enter the first date the patient had the same or a similar illness. Enter the date in the 6-digit format (MM | DD | YY) or 8-digit format (MM | DD | CCYY). Previous pregnancies are not a similar illness. Leave blank if unknown.

**Description:** A patient having had same or similar illness would indicate that the patient had a previously related condition.

**Field Specification:** This field allows for the entry of the following: 2 characters under MM, 2 characters under DD, and 4 characters under YY.

15. IF PATIENT HAS HA	AD SAME OR SIMILAR ILLNESS.
GIVE FIRST DATE	MM   DD   YY
	09   25   2005

	ABLE TO WORK IN CURRENT OCCUPATION
FROM DD	YY MM DD YY
PHOIN	10

**Title:** Dates Patient Unable to Work in Current Occupation

**Instructions:** If the patient is employed and is unable to work in current occupation, a 6-digit (MM | DD | YY) or 8-digit (MM | DD | CCYY) date must be shown for the "from—to" dates that the patient is unable to work. An entry in this field may indicate employment-related insurance coverage.

**Description:** Dates patient unable to work in current occupation would refer to the time span the patient is or was unable to work.

**Field Specification:** This field allows for the entry of the following in each of the date fields: 2 characters under MM, 2 characters under DD, and 4 characters under YY.

### **Example:**

16. DATES PATIENT UNABLE TO WORK IN CURRENT OCCUPATION MM | DD | YY | PROM 09 | 25 | 2005 | TO 10 | 28 | 2005

### Item Number 17

17. NAME OF REFERRING PROVIDER OR OTHER SOURCE

Title: Name of Referring Provider or Other Source

**Instructions:** Enter the name (First Name, Middle Initial, Last Name) and credentials of the professional who referred, ordered, or supervised the service(s) or supply(s) on the claim.

If multiple providers are involved, enter one provider using the following priority order:

1. Referring Provider

2. Ordering Provider

3. Supervising Provider

Do not use periods or commas within the name. A hyphen can be used for hyphenated names.

**Description:** The name is the referring provider, ordering provider, or supervising provider who referred, ordered, or supervised the service(s) or supply(s) on the claim.

**Field Specification:** This field allows for the entry of 26 characters.

### **Example:**

17. NAME OF REFERRING PROVIDER OR OTHER SOURCE

Jane A Smith MD

### Item Number 17a and 17b (split field)

17a.		
17b.	NPI	

Title 17a: Other ID#

**Instructions 17a:** The Other ID number of the referring, ordering, or supervising provider is reported in 17a in the shaded area. The qualifier indicating what the number represents is reported in the qualifier field to the immediate right of 17a. The NUCC defines the following qualifiers, since they are the same as those used in the electronic 837 Professional 4010A1:

- 0B State License Number
- 1B Blue Shield Provider Number
- 1C Medicare Provider Number
- 1D Medicaid Provider Number
- 1G Provider UPIN Number
- 1H CHAMPUS Identification Number
- EI Employer's Identification Number
- G2 Provider Commercial Number
- LU Location Number
- N5 Provider Plan Network Identification Number
- SY Social Security Number (The social security number may not be used for Medicare.)
- X5 State Industrial Accident Provider Number
- ZZ Provider Taxonomy

**Description:** The non-NPI ID number of the referring, ordering, or supervising provider refers to the payer assigned unique identifier of the professional.

**Field Specification:** This field allows for the entry of 2 characters in the qualifier field and 17 characters in the Other ID# field.

Title 17b: NPI #

**Instructions 17b:** Enter the NPI number of the referring, ordering, or supervising provider in Item Number 17b.

**Description:** The NPI number refers to the HIPAA National Provider Identifier number.

**Field Specification:** This field allows for the entry of a 10 digit NPI number.

17a.	1B	ABC1234567890
		0123456789

	ATES RELATED TO CURRENT SERVICES	
MM <sub>I</sub> DD	, YY MM DD Y	Ύ
FROM	TO	

**Title:** Hospitalization Dates Related to Current Services

**Instructions:** Enter the inpatient 6-digit (MM | DD | YY) or 8-digit (MM | DD | CCYY) hospital admission date followed by the discharge date (if discharge has occurred). If not discharged, leave discharge date blank. This date is when a medical service is furnished as a result of, or subsequent to, a related hospitalization.

**Description:** The hospitalization dates related to current services would refer to an inpatient stay and indicates the admission and discharge dates associated with the service(s) on the claim.

**Field Specification:** This field allows for the entry of the following in each of the date fields: 2 characters under MM, 2 characters under DD, and 4 characters under YY.

### **Example:**

### Item Number 19

19. RESERVED FOR LOCAL USE

Title: Reserved for local use

**Instructions:** Please refer to the most current instructions from the applicable public or private payer regarding the use of this field. Some payers ask for certain identifiers in this field. If identifiers are reported in this field, enter the appropriate qualifiers describing the identifier. Do not enter a space, hyphen, or other separator between the qualifier code and the number. The NUCC defines the following qualifiers, since they are the same as those used in the electronic 837 Professional 4010A1:

- 0B State License Number
- 1B Blue Shield Provider Number
- 1C Medicare Provider Number
- 1D Medicaid Provider Number
- 1G Provider UPIN Number
- 1H CHAMPUS Identification Number
- EI Employer's Identification Number
- G2 Provider Commercial Number
- LU Location Number
- N5 Provider Plan Network Identification Number
- SY Social Security Number (The social security number may not be used for Medicare.)
- X5 State Industrial Accident Provider Number
- ZZ Provider Taxonomy

**Field Specification:** This field allows for the entry of 83 characters.

**Example:** None

20. OUTSIDE LAB?	\$ CHARGES	
YES NO		

**Title:** Outside Lab? \$Charges


**Instructions:** Complete this field when billing for purchased services. Enter an X in "YES" if the reported service(s) was performed by an entity other than the billing provider. If "YES", enter the purchased price under charges. A "YES" mark indicates that an entity other than the entity billing for the service performed the purchased services. A "NO" mark indicates that no purchased services are included on the claim. When "YES" is annotated, Item Number 32 must be completed. When billing for multiple purchased services, each service should be submitted on a separate claim form. Only one box can be marked.

When entering the charge amount, enter the amount in the field to the left of the vertical line. Enter the number right justified to the left of the vertical line. Do not use commas or a decimal point when reporting amounts. Negative dollar amounts are not allowed. Dollar signs should not be entered. Use 00 for the cents if the amount is a whole number. Leave the right-hand field blank.

**Description:** Outside lab? \$Charges indicates that services have been rendered by an independent provider as indicated in Item Number 32 and the related costs.

**Field Specification:** This field allows for the entry of the following: 1 character in either box in the Outside Lab area and 8 characters to the left of the vertical line in the \$Charges area.

20. OUTSIDE LAB?	\$ CHARGES	
X YES NO	112500	
20. OUTSIDE LAB?	\$ CHARGES	
X YES NO	112575	



**Title:** Diagnosis or Nature of Illness or Injury (relate items 1, 2, 3, or 4 to 24E by line)

**Instructions:** Enter the patient's diagnosis/condition. List up to four ICD-9-CM diagnosis codes. Relate lines 1, 2, 3, 4 to the lines of service in 24E by line number. Use the highest level of specificity. Do not provide narrative description in this field.

When entering the number, include a space (accommodated by the period) between the two sets of numbers. If entering a code with more than 3 beginning digits (e.g., E codes), enter the fourth digit on top of the period.

**Description:** The diagnosis or nature of illness or injury refers to the sign, symptom, complaint, or condition of the patient relating to the service(s) on the claim.

**Field Specification:** This field allows for the entry 3 characters prior to the period, 1 character above the period, and 4 characters after the period in each of the four line areas.

21. DIAGNOSIS OR NATURE OF ILLNESS OR IN		
1. L <b>998 59</b>	3. I <b>V18</b> 0	*
2.   780   6	4. <u>E87 8 8</u>	

22. MEDICAID RESUBMISSION CODE	ORIGINAL REF. NO.
--------------------------------	-------------------

Title: Medicaid Resubmission

**Instructions:** List the original reference number for resubmitted claims. Please refer to the most current instructions from the applicable public or private payer regarding the use of this field (e.g., code).

**Description:** Medicaid resubmission means the code and original reference number assigned by the destination payer or receiver to indicate a previously submitted claim or encounter.

**Field Specification:** This field allows for the entry of 11 characters in the Code area and 18 characters in the Original Ref. No. area.

### **Example:**

N .
ORIGINAL REF. NO.
ABC1234567890

### Item Number 23



**Title:** Prior Authorization Number

**Instructions:** Enter any of the following: prior authorization number, referral number, mammography precertification number, or Clinical Laboratory Improvement Amendments (CLIA) number, as assigned by the payer for the current service.

Do not enter hyphens or spaces within the number.

**Description:** The prior authorization number refers to the payer assigned number authorizing the service(s).

**Field Specification:** This field allows for the entry of 29 characters.

### **Example:**

23. PRIOR AUTHORIZATION NUMBER
1234567890A

### Section 24

	24. A. MM	DA <sup>*</sup> From DD	TE(S) C	F SERV	ICE To DD	B. PLACE OF SERVICE	C. EMG	D. PROCEDURE: (Explain Unu CPT/HCPCS		es)		E. DIAGNOSIS POINTER	F. \$ CHARGES	G. DAYS OR UNITS	H. EPSDT Family Plan	I. ID. QUAL.	J. RENDERING PROVIDER ID. #
1	-	-	1	- [					l I							NPI	
2	1	-		-												NPI	
3	-	-									!					NPI	
4		!									!						
5	-															NPI	
6	-	-														NPI	
O	į	į		į												NPI	

**Instructions:** Supplemental information can only be entered with a corresponding, completed service line. The six service lines in section 24 have been divided horizontally to accommodate submission of both the NPI and another/proprietary identifier during the NPI transition and to accommodate the submission of supplemental information to support the billed service. The top area of the six service lines is shaded and is the location for reporting supplemental information. It is not intended to allow the billing of 12 lines of service.

The supplemental information is to be placed in the shaded section of 24A through 24G as defined in each Item Number. Providers must verify requirements for this supplemental information with the payer.

See page 40 for further instructions and examples of how to enter supplemental information.

**Field Specifications:** The shaded area of lines 1 through 6 allow for the entry of 61 characters from the beginning of 24A to the end of 24G.

### Item Number 24A

24. A.	DA From	TE(S) C	F SER	/ICE To	
ММ		YY	MM		YY
	ļ				
	,				
	ļ				
	İ				

**Title:** Date(s) of Service [lines 1–6]

**Instructions:** Enter date(s) of service, from and to. If one date of service only, enter that date under "From." Leave "To" blank or re-enter "From" date. If grouping services, the place of service, procedure code, charges, and individual provider for each line must be identical for that service line. Grouping is allowed only for services on consecutive days. The number of days must correspond to the number of units in 24G.

When required by payers to provide additional anesthesia services information (e.g., begin and end times), narrative description of an unspecified code, NDC, VP – HIBCC codes, OZ – GTIN codes or contract rate, enter the applicable qualifier and number/code/information starting with the first space in the shaded line of this field. Do not enter a space, hyphen, or other separator between the qualifier and the number/code/information. The information may extend to 24G. Further instructions on entering supplemental information with qualifiers, including examples, are on page 40.

**Description:** Date(s) of service indicate the actual month, day, and year the service(s) was provided. Grouping services refers to a charge for a series of identical services without listing each date of service.

**Field Specification:** This field allows for the entry of the following in each of the unshaded date fields: 2 characters under MM, 2 characters under DD, and 2 characters under YY.

24. A.	DATE(S) OF SERVICE					
	From			To		
MM	DD	YY	MM	DD	YY	
09	30	05	09	30	05	

### Item Number 24B

B. PLACE OF SERVICE

**Title:** Place of Service [lines 1–6]

**Instructions:** In 24B, enter the appropriate two-digit code from the Place of Service Code list for each item used or service performed. The Place of Service Codes are available at: www.cms.hhs.gov/PlaceofServiceCodes/Downloads/POSDataBase.pdf.

**Description:** The Place of Service Code identifies the location where the service was rendered.

**Field Specification:** This field allows for the entry of 2 characters in the unshaded area.



### Item Number 24C

C. EMG

**Title:** EMG [lines 1–6]

This Item Number was originally titled "Type of Service" and "Type of Service" is no longer used so it has been eliminated.

**Instructions:** Check with trading partner to determine if this element (emergency indicator) is necessary. If required, enter Y for "YES" or leave blank if "NO" in the bottom, unshaded area of the field. The definition of emergency would be either defined by federal or state regulations or programs, payer contracts, or as defined in the electronic 837 Professional 4010A1 implementation guide.

**Field Specification:** This field allows for the entry of 2 characters in the unshaded area.

**Example:** 



V

### Item Number 24D

D. PROCEDURES, SERVICES, OR SUPPLIES (Explain Unusual Circumstances) CPT/HCPCS   MODIFIER						

**Title:** Procedures, Services, or Supplies [lines 1–6]

**Instructions:** Enter the CPT or HCPCS code(s) and modifier(s) (if applicable) from the appropriate code set in effect on the date of service. This field accommodates the entry of up to four two-digit modifiers. The specific procedure code(s) must be shown without a narrative description.

**Description:** The procedures, services or supplies refer to a listing of identifying codes for reporting medical services and procedures.

**Field Specification:** This field allows for the entry of the following: 6 characters in the unshaded area of the CPT/HCPCS field and four sets of 2 characters in the Modifier area.

D. PROCEDURES, SERVICES, OR SUPPLIES						
(Explain Unusual Circumstances) CPT/HCPCS   MODIFIER						
99241	25					

### Item Number 24E

E. DIAGNOSIS POINTER	3

**Title:** Diagnosis Pointer [lines 1–6]

**Instructions:** In 24E, enter the diagnosis code reference number (pointer) as shown in Item Number 21 to relate the date of service and the procedures performed to the primary diagnosis. When multiple services are performed, the primary reference number for each service should be listed first, other applicable services should follow. The reference number(s) should be a 1, or a 2, or a 3, or a 4; or multiple numbers as explained. (ICD-9-CM diagnosis codes must be entered in Item Number 21 only. Do not enter them in 24E.)

Enter numbers left justified in the field. Do not use commas between the numbers.

**Description:** The diagnosis pointer refers to the line number from Item Number 21 that relates to the reason the service(s) was performed.

**Field Specification:** This field allows for the entry of 4 characters in the unshaded area.



### Item Number 24F



**Title:** \$ Charges [lines 1–6]

**Instructions:** Enter the charge for each listed service.

Enter number right justified in the dollar area of the field. Do not use commas when reporting dollar amounts. Negative dollar amounts are not allowed. Dollar signs should not be entered. Enter 00 in the cents area if the amount is a whole number.

**Description:** \$ charges refers to the total billed amount for each service line.

**Field Specification:** This field allows for the entry of 6 characters to the left of the vertical line and 2 characters to the right of the vertical line in the unshaded area.



### Item Number 24G



**Title:** Days or Units [lines 1–6]

**Instructions:** Enter the number of days or units. This field is most commonly used for multiple visits, units of supplies, anesthesia units or minutes, or oxygen volume. If only one service is performed, the numeral 1 must be entered.

Enter numbers right justified in the field. No leading zeros are required. If reporting a fraction of a unit, use the decimal point.

When required by payers to provide the NDC units in addition to the HCPCS units, enter the applicable NDC units' qualifier and related units in the shaded line following the NDC qualifier and code. ( See additional information and examples on page 40.)

The following qualifiers are to be used when reporting NDC units:

F2	International Unit	ML	Milliliter
GR	Gram	UN	Unit


**Description:** Days or units refers to the number of days corresponding to the dates entered in 24A or units as defined in CPT or HCPCS coding manual(s).

**Field Specification:** This field allows for the entry of 3 characters in the unshaded area.





#### Item Number 24H



**Title:** EPSDT/Family Plan [lines 1–6]

**Instructions:** For Early & Periodic Screening, Diagnosis, and Treatment related services, enter the response in the shaded portion of the field as follows:

If there is no requirement (e.g., state requirement) to report a reason code for EPDST, enter Y for "YES" or N for "NO" only.

If there is a requirement to report a reason code for EPDST, enter the appropriate reason code as noted below. (A Y or N response is not entered with the code.) The two character code is right justified in the shaded area of the field.

The following codes for EPSDT are used in the electronic 837 Professional 4010A1:

- AV Available Not Used (Patient refused referral.)
- S2 Under Treatment (Patient is currently under treatment for referred diagnostic or corrective health problem.)
- ST New Service Requested (Referral to another provider for diagnostic or corrective treatment/ scheduled for another appointment with screening provider for diagnostic or corrective treatment for at least one health problem identified during an initial or periodic screening service, not including dental referrals.)
- NU Not Used (Used when no EPSDT patient referral was given.)


If the service is Family Planning, enter Y ("YES") or N ("NO") in the bottom, unshaded area of the field.

**Description:** The EPSDT/Family Plan identifies certain services that may be covered under some state plans.

**Field Specification:** This field allows for the entry of 1 character in the unshaded area and 2 characters in the shaded area.







**Title:** ID Qualifier [lines 1–6]

This field was originally labeled "EMG". However, "EMG" is now located in 24C.

**Instructions:** Enter in the shaded area of 24I the qualifier identifying if the number is a non-NPI. The Other ID# of the rendering provider is reported in 24J in the shaded area. The NUCC defines the following qualifiers, since they are the same as those used in the electronic 837 Professional 4010A1:

- 0B State License Number
- 1B Blue Shield Provider Number
- 1C Medicare Provider Number
- 1D Medicaid Provider Number
- 1G Provider UPIN Number
- 1H CHAMPUS Identification Number
- EI Employer's Identification Number
- G2 Provider Commercial Number
- LU Location Number
- N5 Provider Plan Network Identification Number
- SY Social Security Number (The social security number may not be used for Medicare.)
- X5 State Industrial Accident Provider Number
- ZZ Provider Taxonomy

The Rendering Provider is the person or company (laboratory or other facility) who rendered or supervised the care. In the case where a substitute provider (locum tenens) was used, enter that provider's information here. Report the Identification Number in Items 24I and 24J only when different from data recorded in items 33a and 33b.

**Description:** If the provider does not have an NPI number, enter the appropriate qualifier and identifying number in the shaded area. There will always be providers who do not have an NPI and will need to report non-NPI identifiers on their claim forms. The qualifiers will indicate the non-NPI number being reported.

**Field Specification:** This field allows for the entry of a 2 character qualifier in the shaded area.



#### Item Number 24J

			F			NE			N(		<b>‡</b>		
_	-	-	-	-	-	-	-	-	_	-	-	-	
_	_	_	_	_	_	_	_	_	_	_	_	_	
_	-	-	-	-	-	-	-	-	_	_	-	-	
_	-	-	_	_	-	-	-	-	_	-	-	-	
_	-	-	_	-	-	-	-	-	_	-	-	-	
-	-	-	-	-	-	-	-	-	-	-	-	-	

**Title:** Rendering Provider ID # [lines 1–6]

**Instructions:** The individual rendering the service is reported in 24J. The original fields for 24J and 24K have been combined and re-numbered as 24J. Enter the non-NPI ID number in the shaded area of the field. Enter the NPI number in the unshaded area of the field.

The Rendering Provider is the person or company (laboratory or other facility) who rendered or supervised the care. In the case where a substitute provider (locum tenens) was used, enter that provider's information here. Report the Identification Number in Items 24I and 24J only when different from data recorded in items 33a and 33b.

Enter numbers left justified in the field.

**Description:** The individual performing/rendering the service is reported in 24J and the qualifier indicating if the number is a non-NPI goes into 24I. The non-NPI ID number of the rendering provider refers to the payer assigned unique identifier of the professional.

**Field Specification:** This field allows for the entry of 11 characters in the shaded area and entry of a 10 digit NPI number of the unshaded area.



# Instructions and Examples of Supplemental Information in Item Number 24

The following are types of supplemental information that can be entered in the shaded lines of Item Number 24:

- anesthesia duration in hours and/or minutes with start and end times
- narrative description of unspecified codes
- National Drug Codes (NDC) for drugs
- Vendor Product Number Health Industry Business Communications Council (HIBCC)
- Product Number Health Care Uniform Code Council Global Trade Item Number (GTIN), formerly Universal Product Code (UPC) for products
- Contract rate

The following qualifiers are to be used when reporting these services.

- 7 Anesthesia informatiom
- ZZ Narrative description of unspecified code
- N4 National Drug Codes (NDC)
- VP Vendor Product Number Health Industry Business Communications Council (HIBCC) Labeling Standard
- $OZ \quad Product \ Number \ Health \ Care \ Uniform \ Code \ Council-Global \ Trade \ Item \ Number \ (GTIN)$

CTR Contract rate

If required to report other supplemental information not listed above, follow payer instructions for the use of a qualifier for the information being reported. When reporting a service that does not have a qualifier, enter two blank spaces before entering the information

To enter supplemental information, begin at 24A by entering the qualifier and then the information. Do not enter a space between the qualifier and the number/code/information. Do not enter hyphens or spaces within the number/code.

More than one supplemental item can be reported in the shaded lines of Item Number 24. Enter the first qualifier and number/code/information at 24A. After the first item, enter three blank spaces and then the next qualifier and number/code/information.

The following qualifiers are to be used when reporting NDC units:

F2	International Unit	ML	Milliliter
GR	Gram	UN	Unit

**Please note:** The following examples are of how to enter different types of supplemental information in 24. These examples demonstrate how the data are to be entered into the fields and are not meant to provide direction on how to code for certain services.

## Anesthesia Services, when payment based on 15 minute units:

24. A.	DA	TE(S) C	F SER\	/ICE		B.	C.	D. PROCEDURES	S, SERVICES	S, OR SUPPLIES	E. [	F.		G.	H.	I.	J.
	From			To		PLACE OF		(Explain Unus	sual Circums	tances)	DIAGNOSIS			DAYS OR	EPSDT Family	ID.	RENDERING
MM	DD	YY	MM	DD	YY	SERVICE	EMG	CPT/HCPCS	_ N	MODIFIER	POINTER	\$ CHARGE	s	UNITS	Plan	QUAL.	PROVIDER ID. #
7Be	gin 1	1245	End	1415	Tim	e 90 i	minu	tes							N	1B	12345678901
10	01	05	10	01	05	22		00770	P2		134	875	00	6	N	NPI	0123456789

# Anesthesia Services, when payment based on minutes as units:

24. A.	DA	TE(S) C	F SER	VICE		B.	C.	D. PROCEDURE	S, SERVICES	S, OR SUPPLIES	E. [	F.		G. DAYS	H.	I.	J.
	From			To		PLACE OF		(Explain Unu	sual Circums	stances)	DIAGNOSIS			DAYS OR	EPSDT Family	ID.	RENDERING
MM	DD	YY	MM	DD	YY	SERVICE	EMG	CPT/HCPCS	_ N	MODIFIER	POINTER	\$ CHARGES	6	UNITS		QUAL.	PROVIDER ID. #
7Be	gin 1	1245	End	1415											Ν	1B	12345678901

# **Unspecified Code:**

24. A.	DA	TE(S) C	F SER	/ICE		B.	C.	D. PROCEDURES	S, SERVICES,	OR SUPPLIES	] E. [	F.	G.	H.	I.	J.
	From			To		PLACE OF		(Explain Unu	sual Circumstar	ices)	DIAGNOSIS		DAYS OR	EPSDT Family	ID.	RENDERING
MM	DD	YY	MM	DD	YY	SERVICE	EMG	CPT/HCPCS	MO	DIFIER	POINTER	\$ CHARGES	UNITS		QUAL.	PROVIDER ID. #
ZZK	(aye	Walk	er											N	1B	12345678901
10	01	05	10	01	05	12		E1399			12	165 00	1	N	NPI	0123456789

### **NDC Code:**

24. A	. DA	TE(S)	OF SER	VICE		B.	C.	D. PROCEDURE	S, SERVIO	CES, OR SUPPLIES	] E. [	F.		G.	H.	I.	J.
	From			To		PLACE OF		(Explain Unu	sual Circu	mstances)	DIAGNOSIS			DAYS	EPSDT Family	ID.	RENDERING
MM	DD	YY	MM	DD	YY	SERVICE	EMG	CPT/HCPCS		MODIFIER	POINTER	\$ CHARGES	3	OR UNITS	Plan	QUAL.	PROVIDER ID. #
N40	00026	064	871	lmmu	ne G	ilobuli	n Int	ravenous	UN2						Ν	1B	12345678901

# **Vendor Product Number Health Industry Business Communications Council (HIBCC):**

24. A.	DAT	E(S) O	F SERV	/ICE		B.	C.	D. PROCEDURES	S, SERVIO	CES, OR S	JPPLIES	] E. [	F.		G.	H.	I.	J.
	From			To		PLACE OF		(Explain Unus	sual Circu	mstances)		DIAGNOSIS			DAYS OR	EPSDT Family	ID.	RENDERING
MM	DD	YY	MM	DD	YY	SERVICE	EMG	CPT/HCPCS		MODIFIE	R	POINTER	\$ CHARGE	S	UNITS	Plan	QUAL.	PROVIDER ID. #
VPA	122B	IC5I	D6E7	′G												Ν	1B	12345678901
10	01	05	10	01	05	11		A6410				13	15	00	1	N	NPI	0123456789

# Product Number Health Care Uniform Code Council – Global Trade Item Number (GTIN):

24. A.	DA	TE(S) C	F SER	/ICE		B.	C.	D. PROCEDURE	S, SERVIO	CES, OR	SUPPLIES	] E.	F.		G.	H.	I.	J.
	From			To		PLACE OF		(Explain Un	usual Circu	mstances	s)	DIAGNOSIS			DAYS OR	EPSDT Family	ID.	RENDERING
MM	DD	YY	MM	DD	YY	SERVICE	EMG	CPT/HCPCS	1	MODIF	IER	POINTER	\$ CHARGE	S	UNITS	Plan	QUAL.	PROVIDER ID. #
OZ	030	1134	6789	06												Ν	1B	12345678901
10	01	05	10	01	05	12		A6410				13	500	00	2	N	NPI	0123456789

25. FEDERAL TAX I.D. NUMBER	SSN EIN

Title: Federal Tax ID Number

**Instructions:** Enter the provider of service or supplier federal tax ID (employer identification number) or Social Security number. Enter an X in the appropriate box to indicate which number is being reported. Only one box can be marked.

Do not enter hyphens with numbers. Enter numbers left justified in the field.

**Description:** The federal tax ID number refers to the unique identifier assigned by a federal or state agency.

**Field Specification:** This field allows for the entry of 15 characters for the Federal Tax ID Number and 1 character in either box.

## **Example:**

25. FEDERAL TAX I.D. NUMBER	SSN EIN
	X

## Item Number 26

26. PATIENT'S ACCOUNT NO.

**Title:** Patient's Account No.

**Instructions:** Enter the patient's account number assigned by the provider of service's or supplier's accounting system.

Do not enter hyphens with numbers. Enter numbers left justified in the field.

**Description:** The patient's account number refers to the identifier assigned by the provider.

**Field Specification:** This field allows for the entry of 14 characters.

#### **Example:**

26. PATIENT'S ACCOUNT NO. 12341234

27. ACCEPT ASSIGNMENT? (For govt. claims, see back)		
YES		NO

**Title:** Accept Assignment?

**Instructions:** Enter an X in the correct box. Only one box can be marked.

**Description:** The accept assignment indicates that the provider agrees to accept assignment under the terms of the Medicare Program.

**Field Specification:** This field allows for the entry of 1 character in either box.

# **Example:**

27. ACCEPT ASSIGNMENT?  (For govt. claims, see back)		
X YES		NO

# Item Number 28

28. TOTAL	CHARGE
\$	!
Φ	

Title: Total Charge

**Instructions:** Enter total charges for the services (i.e., total of all charges in 24F).

Enter number right justified in the dollar area of the field. Do not use commas when reporting dollar amounts. Negative dollar amounts are not allowed. Dollar signs should not be entered. Enter 00 in the cents area if the amount is a whole number.

**Description:** The total charge indicates the total billed amount for all services entered in 24F (lines 1–6).

**Field Specification:** This field allows for the entry of 7 characters to the left of the vertical line and 2 characters to the right of the vertical line.

28. TO	OTAL CHARGE
\$	1125 00

29. AMOUNT	PAID
\$	

Title: Amount Paid

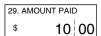
**Instructions:** Enter total amount the patient or other payers paid on the covered services only.

Enter number right justified in the dollar area of the field. Do not use commas when reporting dollar amounts. Negative dollar amounts are not allowed. Dollar signs should not be entered. Enter 00 in the cents area if the amount is a whole number.

**Description:** The amount paid refers to the payment received from the patient or other payers.

**Field Specification:** This field allows for the entry of 6 characters to the left of the vertical line and 2 characters to the right of the vertical line.

## **Example:**



#### Item Number 30



Title: Balance Due

**Instructions:** Balance Due does not exist in the electronic 837 Professional 4010A1. Enter total amount due.

Enter number right justified in the dollar area of the field. Do not use commas when reporting dollar amounts. Negative dollar amounts are not allowed. Dollar signs should not be entered. Enter 00 in the cents area if the amount is a whole number.

**Field Specification:** This field allows for the entry of 6 characters to the left of the vertical line and 2 characters to the right of the vertical line.

#### **Example:**

30. BALANCE DUE \$ 1115 00

31. SIGNATURE OF PHYSICIAN OR SUPPLIER INCLUDING DEGREES OR CREDENTIALS (I certify that the statements on the reverse apply to this bill and are made a part thereof.)

SIGNED

DATE

**Title:** Signature of Physician or Supplier Including Degrees or Credentials

**Instructions:** Signature of Physician or Supplier Including Degrees or Credential and date does not exist in the electronic 837 Professional 4010A1.

Enter the legal signature of the practitioner or supplier, signature of the practitioner or supplier representative, "Signature on File," or "SOF." Enter either the 6-digit date (MM | DD | YY), 8-digit date (MM | DD | CCYY), or alphanumeric date (e.g., January 1, 2003) the form was signed.

**Description:** The signature of the physician or supplier including degrees or credentials refers to the authorized or accountable person and the degree, credentials, or title.

**Field Specification:** Use the space available to enter signature and date.

## **Example:**

31. SIGNATURE OF PHYSICIAN OR SUPPLIER INCLUDING DEGREES OR CREDENTIALS (I certify that the statements on the reverse apply to this bill and are made a part thereof.)


Joe Smith MD

09/30/05

SIGNED

DATE

### Item Number 32, 32a, and 32b



Title 32: Service Facility Location Information

**Instructions:** Enter the name, address, city, state, and zip code of the location where the services were rendered. Providers of service (namely physicians) must identify the supplier's name, address, zip code, and NPI number when billing for purchased diagnostic tests. When more than one supplier is used, a separate 1500 Claim Form should be used to bill for each supplier.

Enter the name and address information in the following format:

1st Line — Name 2nd Line — Address 3rd Line — City, State and Zip Code

Do not use commas, periods, or other punctuation in the address (e.g., 123 N Main Street 101 instead of 123 N. Main Street, #101). Enter a space between town name and state code; do not include a comma. When entering a 9 digit zip code, include the hyphen.

**Description:** The name and address of facility where services were rendered identifies the site where service(s) were provided.

**Field Specification:** This field allows for the entry of 78 characters in the Service Facility Location Information area.

Title 32a: NPI#

**Instructions:** Enter the NPI number of the service facility location in 32a.

**Description:** The NPI number refers to the HIPAA National Provider Identifier number.

**Field Specification:** This field allows for the entry of 10 characters.

#### Title 32b: Other ID#

**Instructions:** Enter the two digit qualifier identifying the non-NPI number followed by the ID number. Do not enter a space, hyphen, or other separator between the qualifier and number. The NUCC defines the following qualifiers, since they are the same as those used in the electronic 837 Professional 4010A1:

0B State License Number

1A Blue Cross Provider Number

- 1B Blue Shield Provider Number
- 1C Medicare Provider Number
- 1D Medicaid Provider Number
- 1G Provider UPIN Number
- 1H CHAMPUS Identification Number
- G2 Provider Commercial Number
- LU Location Number
- N5 Provider Plan Network Identification Number
- TJ Federal Taxpayer's Identification Number
- X4 Clinical Laboratory Improvement Amendment Number
- X5 State Industrial Accident Provider Number
- ZZ Provider Taxonomy

**Description:** The non-NPI ID number of the service facility refers to the payer assigned unique identifier of the facility.

**Field Specification:** This field allows for the entry of 14 characters in 32b.

#### **Example:**

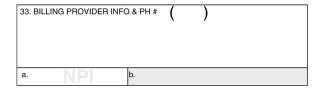
32. SERVICE FACILITY LOCATION INFORMATION

Physician Practice Inc 1234 Healthcare Street Anytown IL 60610-1234

a. 9876543210 b.

b. 1BZ5678901234

# Item Number 33, 33a, and 33b



Title 33: Billing Provider Info & Ph #

**Instructions:** Enter the provider's or supplier's billing name, address, zip code, and phone number. The phone number is to be entered in the area to the right of the field title. Enter the name and address information in the following format:

1st Line — Name 2nd Line — Address 3rd Line — City, State and Zip Code

Item 33 identifies the provider that is requesting to be paid for the services rendered and should always be completed.

Do not use commas, periods, or other punctuation in the address (e.g., 123 N Main Street 101 instead of 123 N. Main Street, #101). Enter a space between town name and state code; do not include a comma. When entering a 9 digit zip code, include the hyphen. Do not use a hyphen or space as a separator within the telephone number.

**Description:** The billing provider's or supplier's billing name, address, zip code, and phone number refers to the billing office location and telephone number of the provider or supplier.

**Field Specification:** This field allows for the entry of the following: 3 characters for area code, 9 characters for phone number, and 87 characters in the Billing Provider Info area.

#### Title 33a: NPI#

**Instructions:** Enter the NPI number of the billing provider in 33a.

**Description:** The NPI number refers to the HIPAA National Provider Identifier number.

**Field Specification:** This field allows for the entry of 10 characters.

### Title 33b: Other ID#

**Instructions:** Enter the two digit qualifier identifying the non-NPI number followed by the ID number. Do not enter a space, hyphen, or other separator between the qualifier and number. The NUCC defines the following qualifiers, since they are the same as those used in the electronic 837 Professional 4010A1:

- 0B State License Number
- 1A Blue Cross Provider Number
- 1B Blue Shield Provider Number
- 1C Medicare Provider Number
- 1D Medicaid Provider Number
- 1G Provider UPIN Number
- 1H CHAMPUS Identification Number
- 1J Facility ID Number
- B3 Preferred Provider Organization Number
- BQ Health Maintenance Organization Code Number
- FH Clinic Number
- G2 Provider Commercial Number
- G5 Provider Site Number
- LU Location Number
- U3 Unique Supplier Identification Number (USIN)
- X5 State Industrial Accident Provider Number
- ZZ Provider Taxonomy

**Description:** The non-NPI ID number of the billing provider refers to the payer assigned unique identifier of the professional.

**Field Specification:** This field allows for the entry of 17 characters in 33b.

33. BILLING PROVIDER INFO & PH # ( 312 ) 5552222		
Physician Practice Inc		
1234 Healthcare Street		
Anytown IL 60610-1234		
a. 9876543210 b. 1BZ5678901234		